Presentation to City Council

Nov. 16, 2020








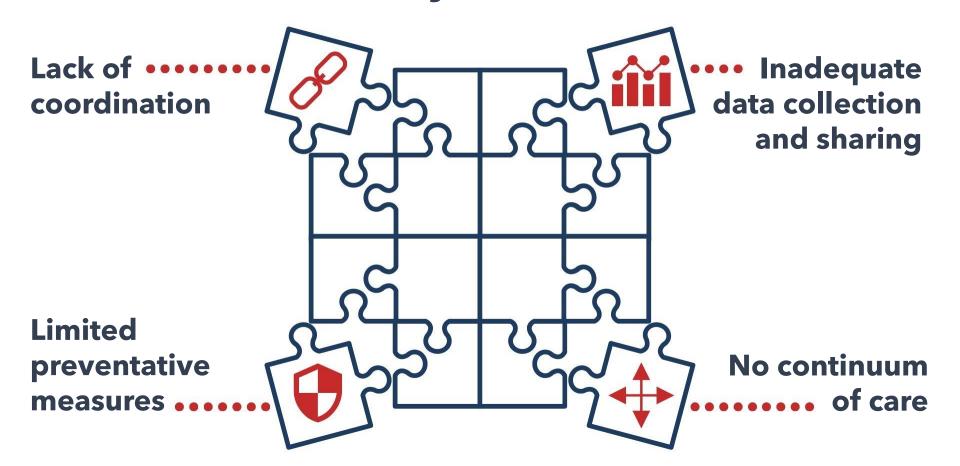
Modern policing balances support with enforcement







The current system is fractured



Managing growth and navigating challenges within existing budget



Absorbed

Reallocated

Reduced

Enterprise Commons

\$6M

CSWBBureau

\$28M

Council's \$11M
Motion

In-car Video

\$6M


COVID-19 Covered Pressures


\$7M

Provincial Budget

\$5M

Funding is segmented while social issues are interdependent







Contextualizing social disorder first response



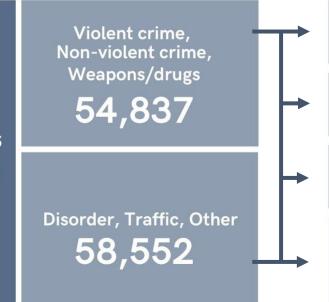
Calls to ECC **385,034**

A closer look at "30%" EPS workload by volume



Police dispatched 192,521 (50%)

Occurrences **113,389**



38,418

Taken into custody 43,262

Control tactics applied 12,406

Lethal force

13 2000-2017

EPS first response toolkit

Legislated and common law authorities/powers

Control tactics training and options

Referral to community service supports and partners

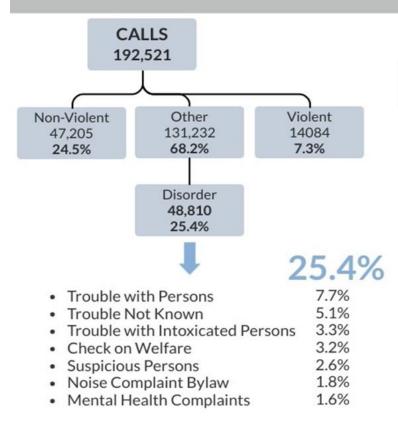


Defusing and de-escalation training and options

INITIAL COMPLAINANT INFORMATION

CALLS FOR SERVICE

CALLS: 192,521



SOCIAL DISORDER CALL PRIORITY COUNT

Priority 1	273
Priority 2	37
Priority 3	1,155
Priority 4	33,189
Priority 5	13,447

To address ever changing risks and dynamics

429 CALLS UPGRADED TO PRIORITY 1-3

INITIAL OFFICER INVESTIGATION

INVESTIGATION REVEALED

Not ALL Initial Social Disorder CFS conclude as a Social Disorder CFS...

6,457 CALLS

WERE DETERMINED

NOT TO BE

SOCIAL DISORDER

FOLLOWING THE INITIAL
INVESTIGATION

Not ALL Social Disorder CFS originate as a Social Disorder CFS...

15,409 CALLS

RECLASSIFIED AS SOCIAL DISORDER FOLLOWING THE INITIAL INVESTIGATION

RESULTS AT CONCLUSION OF INVESTIGATION CALLS: 64,219 SOCIAL DISORDER CALLS FOR SERVICE Non-Social Disorder CFS Social Disorder CFS reclassified as Social at Dispatch Disorder at Call Close 48,810 15,409 24,321 CALLS Total Social Disorder RESULTED IN CFS OCCURRENCES 64,219 INCLUDING VIOLENT AND NON-VIOLENT CRIME Concluded -Occurrences No Further Officer Other Generated Involvement 1,785 24,321 38,113 2.8% 37.8% 59.3%

EPS ASSISTANCE FOR SAFETY AND SUPPORT OF PARTNERS

PARTNER AGENCIES CALLING FOR HELP

CALLS: 4,798



FIRE 280 **5.8%**



EMS 2,185 **45.5%**



RCMP 899 **18.7%**



OTHER AGENCIES 1,434 29.9%

1,967 CALLS

RESULTED IN
OCCURRENCES
INCLUDING VIOLENT AND
NON-VIOLENT CRIME



24,321 SOCIAL DISORDER OCCURRENCES INCLUDE VIOLENT AND NON-VIOLENT CRIME

VIOLENT & NON VIOLENT CRIME

OCCURRENCES: 3,077



VIOLENT CRIME 1,140 4.69%



TOP 5

 Assau 	ult	35.4%
 Assau 	ult - Bh/Weapon	24.4%
 Utter 	Threats	10.6%
 Sexual 	al Assault	6.1%
 Assau 	ult - Aggravated	3.7%



Occurrences Requiring Use of Force 238 7.7%

TOP 5

٠	Mischief	20.7%
٠	Breach Recognizance	17.2%
٠	Shoplifting \$5K or under	6.9%
٠	Possession - Meth	5.5%
	Breach of Probation	4.0%



Victims Identified 1,278

DISPROPORTIONATELY HIGH INVOLVEMENT IN OCCURRENCES

SOCIAL DISORDER OCCURRENCES

OCCURRENCES: 24,321

UNIQUE INDIVIDUALS

24,399



Accused, Arrested, Charged, Subject, Suspect or Suspect Charged



TOP 1% 233 TOTAL INVOLVEMENT IN 2019

6,547 OCCURRENCES

VIOLENT CRIME

NON-VIOLENT CRIME 2,615

VIOLENCE AGAINST EDMONTON OFFICERS

SOCIAL DISORDER OCCURRENCES

OCCURRENCES: 24,321



VIOLENCE AGAINST POLICE OFFICERS

54 OCCURRENCES



Charge	# of Charges
ASSAULT A PEACE OFFICER	57
ASSAULT PEACE OFFICER/BODILY HARM	3
ASSAULT WITH INTENT TO RESIST LAWFUL ARREST	4
ASSAULT-PEACE OFFICER WHILE CARRYING WEAPON	2
DISARM OR ATTEMPT TO DISARM A PEACE OFFICER	4
OBSTRUCTING A PEACE OFFICER	5
RESISTING A PEACE OFFICER	18
TOTAL	93





Questions



